

RS-232 and RS-485 serial port

```
*** DT-203/45 ***

*11:45:32 07/11/12*

RS-232, RS-485, WIFI

ETHERNET, PROFIBUS
```

30 mm high digits. Industrial environment Readable from up to 15m 1 or 2 displaying sides.

Characteristics

Message display designed to be used in industrial environment.

Real time clock: Seconds / Minutes / Hours / Days / Month / Year. It is adjustable by two push buttons. The clock is NiMH battery backup, which lasts approximately one month.

Option: Relative humidity and temperature sensor.

Applications

To display any data from a PLC: Temperature, engine RPM, alarm messages.

It can be connected to typical PLC relay or transistor outputs.

Message edition

Editing and saving messages on the display.

Messages are edited by PC with the TDLWin software. TDLWin may be downloaded from our web.

Recording messages.

Messages edited by PC are sent to display by serial line and the remain saved in a Eeprom memory. Batteries are not needed for message maintenance.

Operation

Message control

DT-P are run by PLC, with conventional digital outputs of any kind, NPN, PNP or contacts.

Protocol 512-M:

There are three different functions:

- ·Displaying a single message.
- Displaying all the linked messages in autonomous working order.
- Displaying multiple messages in memory.

The message are controlled by 14 inputs.

Each message needs a binary code. To control 512 messages

9 bits are needed.

Protocol 14M-1:

Each one of 14 inputs has a message associated. If more than one input is on all the linked messages are displayed.

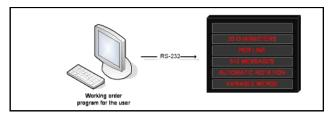
Protocol 14M-2:

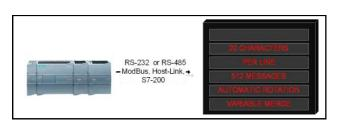
Each one of 14 inputs has a message associated. If more than one input is on only the less significant message is

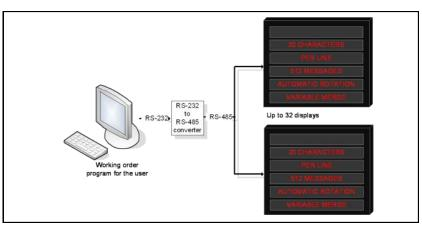
Variables.

With Protocol 512-M not only display texts, but also variables values. To work with variables it is necessary to use transistor PLC outputs.

This protocol let insert from one variable of 16 characters to 16 variables of one character into each line of a message.

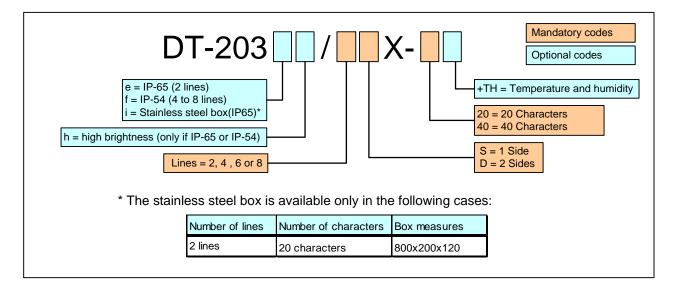






Number of sides	1 or 2	
Control	RS-232/RS-485	
Connector	DB9 plug	
Number of lines	2,4,6 or 8 lines	
Character/line	20 or 40 characters	
Display matrix	LED, 5 x 7 dot matrix	
Character height	30mm	
Reading distance	15 mètres	
Maximum environmental lighting	1000 lux	
Power supply	88 to 264 VAC 47 to 63Hz.	
	Dimensions (mm)	
	20 characters	40 characters
2 lines	615 x 177 x 120	1170 x 177 x 120
4 lines	615 x 317 x 120	1170 x 317 x 120
6 lines	615 x 464 x 120	1170 x 464 x 120
8 lines	615 x 611 x 120	1170 x 611 x 120
Protection degree	DT-203 = IP41	
	DT-203e = IP65	
Max. number of messages	512 messages	
Max. Length of the message	160 characters	
Messages memory	EEPROM 32kB	
Case/display	Aluminium section in black. Display in extruded antireflex methacrylate	
Humidity + temperature accuracy	Temperature ±0,5°C at 25°C. Humidity ± 3,5% between 30% and 70%.	

Reference composition



DISEÑOS Y TECNOLOGÍA, S.A.

Xarol, 8-C P.I. Les Guixeres

08915 Badalona - España



Email: dtl@ditel.es; web: www.ditel.es